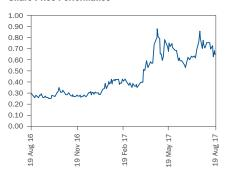


Key Facts	
Company Code	TLG.ASX
Closing Price (21/8/17)	\$0.65
Date of Report	22/8/17
Company Website	talgaresources.com.au
Analyst	Tim McCormack

Company Statistics	
12-Month High	0.87
12-Month Low	0.24
Market Cap (A\$Mil)	A\$130m
Issued Shares	202m
Issued Options (ITM)	75m
Cash (est.)	A\$16m

Major Shareholders	%
Smedvig	12.6%
Mark Thomson	7%

### Share Price Performance



Canaccord Genuity (Australia) Limited has received a fee as the Lead Manager to the Talga Resources Ltd capital raising announced in June 2017

Canaccord Colts provide research coverage on a select group of early-stage ASX-listed microcap companies that our institutional research team believes have strong development trajectories.



If you have received this indirectly, please click <u>here</u> to receive future research on TLG and other Colt companies.

### **Investment highlights**

TLG has continued to advance upstream, midstream and downstream aspects of its European graphene and micro-graphite operations since our last update. In our view, the company is now well placed to become a vertically integrated provider of not only raw graphene and micro-graphite materials, but also a wide range of commercially viable, functionalised graphene related products. TLG's test processing facility has allowed the company to refine flowsheet parameters and establish in-house commercialisation capabilities, while providing ample product distribution capacity to end users, resulting in a number of collaborative development agreements being executed. During the next 18 months, we expect TLG to continue scaling up its current operation, complete a PFS and DFS and be at a decision to construct a commercial scale processing facility by early 2019. We have derived an indicative project level valuation of A\$234m (A\$1.15/sh), which assumes production of raw graphene and micro-graphite materials. We note that as TLG continues to demonstrate commercial scale applications for functionalised graphene products, our base case may ultimately prove to be conservative.

**Unique orebody and processing gives TLG the edge.** TLG's Nunasvaara graphite deposit in Sweden (part of its Vittangi project), is the highest grade orebody (JORC) of its ASX listed peers, at 12.3Mt at 25.5% graphite. Mineralisation begins at surface and is wide and uniform, but its key point of difference is the unique combination of conductivity, morphology and high grades which support an electrochemical exfoliation processing method. Ore is cut into blocks and used as an electrode in an electrochemical cell, liberating graphene and micro-graphite in a fast, efficient and flexible manner. TLG is still optimising the flowsheet as it scales up through the test processing phases, but initial results have been highly encouraging, with the Phase 2 plant able to convert up to ~76% of ore graphitic carbon to graphene with the remainder useful in micro-graphite products.

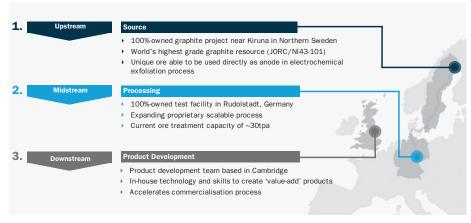
List of commercial partners growing. TLG has signed a number of agreements with commercialisation partners to accelerate the development of graphene related products. Key partners where TLG has formal collaboration agreements include Haydale (July 2015) which is focusing on graphene composites and ink products, Tata Steel (November 2015) which is focusing on developing graphene additives for the paint and coating market, Jena Batteries (September 2016) which is focused on utilising graphene in patented polymer flow battery for commercial and grid, Zinergy (March 2017) which is focused on the development of ultra-thin, flexible printed batteries, Chemetall (March 2017) which is focusing on graphene additives to improve anticorrosion properties in coatings and Heidelberg Cement (MoU July 2017) which is focused on applications of graphene and graphite to enhance strength and conductivity in concrete. TLG has also established its own in-house team, which is working to develop value added graphene and micro-graphite products for end-user markets. Products developed by TLG could result in enhanced margins, as distinct from supplying raw micro-graphite and graphene to customers. The company has developed and trademarked Talphene, as a brand for its graphene, where it is targeting applications in the coatings and anti-corrosion sector.

**Valuation.** We have made a number of assumptions, based partly on the 2014 Scoping Study and partly on the outcomes from the latest test processing results. Our NPV12% project valuation of A\$234m assumes a 50ktpa processing rate, with first commercial production by mid-2020.

### **Overview**

TLG (TLG.ASX) is a technology minerals company, developing and commercialising its flagship Vittangi graphite project to mass-produce graphene, micro-graphite and carbon derivatives. The company is European focused, with its high grade orebodies in Sweden, test processing facility in Germany and numerous R&D centres across Europe. TLG has made a number of impressive advancements on the mining, processing and product development fronts, and in our view, it is well positioned to become a vertically integrated producer of graphene and micro-graphite products.

Figure 1: TLG's vertically integrated business model



Source: Company reports

During 2016, TLG (under its trial mining permit) extracted ~2,000m3 from the Nunasvaara orebody (Sweden) over two mining campaigns. The company cut blocks (approximately ~7t each) which are stored in a nearby facility and transported to the processing plant in Rudolstadt (Germany) as required. The 2016 mining campaign, utilised new mining equipment, which improved the scale and automation compared with the 2015 trail mining techniques. TLG utilised a new mine contracting team, which significantly improved mining efficiencies and there is currently a large supply of feed material for pilot test work to continue. We also note that the mining campaign gathered important data for larger scale mine planning for the future.

Following the 2016 trial mining campaign, the project site has been fully rehabilitated. The next steps involve preparation for commercial scale production, and TLG has engaged Environmental Consultants to begin hydrological modelling and stockpile management planning. Baseline environmental studies are underway as a requirement to obtaining an Exploitation Permit which will allow full scale mining. We note that TLG currently has ample stockpiles available for Phase 3, and that if additional material is required before an Exploitation Permit is granted, TLG can apply for another trial mining licence which should allow for a further ore to be extracted.

A drilling campaign at the Vittangi project in late 2016, culminated in a recent resource upgrade which now stands at 12.3Mt at 25.5% for 3.1Mt of contained graphite (17% cutoff). The latest resource represents a 25% increase on the previous estimate, which also used a lower cut-off grade of 10% graphite. We note that 80% of the current resource is the Indicted category and that a high grade domain of 2Mt at 32.6% graphite for 652kt of contained graphite extends from surface, which is favourable from a development aspect.

In the 2H'16, TLG announced the completion of the Phase 2 test-work program. Current capacity for ore treatment is ~30tpa from a single modular exfoliation platform, consisting of several Phase 1 and 2 exfoliation cells. The plant is currently configured so that 76% of the inputted graphitic carbon can be recovered as graphene products (few layer graphene – FLG and graphene nanoplatelets - GNP) with the balance reporting as micro-graphite which TLG is targeting use in the building and battery markets. As the understanding of the processing circuit evolves, TLG is refining its ability to consistently manufacture graphene and micro-graphite (from various stages of the process circuit) for a range of targeted products. As per the business strategy, TLG aims to either supply raw materials to end users, or prepare value added products such as metal pre-treatment coatings, conductive inks, cement additives, battery components and membranes. Focus on collaborative work with end users has become an important pillar of TLG's business strategy, and one that in our view could deliver significantly better financial outcomes for the company.

Focus on collaborative work with end users has become an important pillar of TLG's business strategy, and one that in our view could deliver significantly better financial outcomes for the company.

"

As the project has ramped up, TLG has appointed full-time project and plant managers who have overseen notable improvements across all aspects of the flow sheet including: exfoliation cell design, power and exfoliation, beneficiation, purification process analysis and characterisation. TLG has also made an effort to incorporate feedback for its industry partners which is improving the efficiency of developing marketable products.

TLG is currently finalising designs for Phase 3, which will increase sample production for customers and provide improved process and quality control under a steady-state processing environment. By pursuing a progressive scale up, TLG has been able to effectively access the economic and technical parameters of full scale development. Permitting for Phase 3 has also commenced in association with the relevant government departments in Germany and the state of Thuringia. Final design and cost estimates for Phase 3 are now in progress and expected to be completed for approval in the near term. Given the modular nature of the current pilot plant and relatively small scale of the operation, TLG is comfortably funded to finance the expansion with A\$16m in cash reserves. An ongoing Feasibility Study is incorporating the actual consumption and operating costs from the current Phase 2 test-work. The data, together with input from numerous engineering consultancy groups is forming the basis for the Feasibility Study on the options of expanding production. We expect to see the outcomes of the Feasibility Study by mid-2018, at which point TLG will make a decision on the ultimate location and scale of the commercial scale processing facility. Sweden is naturally the preferred location given the proximity to its Nunasvaara orebody, and TLG has initiated a Location Study in parallel with the Feasibility.

### Business strategy and avenues to commercial development

Given graphene has nearly limitless potential applications, the challenge facing TLG has been refining its business strategy to demonstrate the potential commercialisation of its products. TLG launched a graphene products business strategy in mid-2016, identifying four key industry sectors where its graphene, and micro-graphite material products have the highest potential to create long term sustainable cashflow. TLG's business strategy aims to manufacture targeted 'fit for purpose' graphene products to complement the supply of raw graphene and graphite materials in industrial markets. The four key markets being targeted are:

- · Construction (building materials)
- Energy (batteries and transmission)
- Coatings (anti-corrosion and other functions)
- · Composites (epoxy resins).

Figure 2. TLG's four key target markets for graphene products



### Construction additives

### **Energy storage** (batteries)

Enables higher performance

Flexible, printable batteries

for 'Internet of Things' and

enabling water-based battery

and lower cost Li-ion, flow

and alkaline batteries

'Wearable' devices

chemistry

Lower toxic footprint by

Lower cost fuel cells

**Advantages** 



### **Talphene**<sup>™</sup> enhanced coatings



Carbon fibre composites/resins

### Advantages

Improves strength, durability and impermeability

Imparts electric and thermally conductive properties

Reduces concrete used and decreases industry CO2

Enables underground power transmission cables, underfloor heating, road and bridge snow melting and

## **Immediate market**

US\$24bn battery market

### Advantages

Eco-friendly alternative to toxic chromium based coatings

Lower cost and superior performance with reduction in zinc, copper, phosphate,

Corrosion protection increased by up to 74% for mild steel

Eco-friendly marine antifouling

### Advantages

Stronger and lighter epoxy resin systems for carbon fibre and polymer composites

Enables lightning strike protection and EM shielding in carbon fibre planes

Replaces copper heating elements/wires to reduce weight of EV's

# Immediate market

US\$17bn specialty concrete

### Immediate market opportunity

US\$22bn corrosion protection sector within global US\$120bn

### **Immediate market**

US\$18bn composites sector

Source: Company Reports



66

99

TLG's business strategy

'fit for purpose' graphene

products to complement the supply of raw graphene

and graphite materials in

industrial markets.

aims to manufacture targeted

### **Construction additives**

- Large volume applications for graphene, micro-graphite and graphite products are a
  key target market for TLG. In our view, the construction sector is a major consumer
  of materials that can be improved with the addition of graphene and its derivatives.
  TLG has completed a number of trials on concrete, where the addition of graphene
  and micro-graphite has demonstrated new functionality and higher performance to
  cope with the demands of growing urbanisation. Initial work has been completed, with
  impressive results relating to thermal conductivity and increase strength.
  - Thermal Conductivity: Initial testwork completed by TLG has demonstrated ~30% gains in the thermal conductivity of cement against the current market leading product and a 300% conductivity increase over untreated concrete. We highlight, that the results were achieved using extremely low loadings of graphene, blended with raw Nunasvaara graphite ore. Most likely applications for commercial use include: underground power cable installations (for heat dispersion), underfloor heating, domestic geothermal installations and emerging applications such as snow and ice-free roads, runways and paths.
  - Increased strength: Recent tests completed on TLG graphene and graphite showed significant increases in strength over the existing high performance concrete.
     Strength (compression and flexural) improvement, with the incorporation of graphene and graphite in cement represents a huge opportunity for TLG, and test work on this remains ongoing.
- The company recently signed an MoU with Heidelberg Cement (a German based multinational building materials producer and world leader in concrete products) to jointly explore business opportunities associated with TLG's graphite and graphene materials to enhance concrete applications in the building sector. The MoU will provide TLG the opportunity to work with Heidelbergs engineering and innovation departments, exploring ways to enhance cements/concretes by improving conductivity, strength and longevity of products. In our view, this is another clear demonstration that TLG's commercialisation strategy is being effective. Heidelberg can produce ~200Mt cement p.a, and should a graphene additive be adopted, this represents a considerable opportunity for TLG.

### **Energy products**

- TLG is progressing the testwork on the potential applications of graphene in the
  energy storage market on a number of fronts. Ongoing development work with industry
  partners Zinergy UK Limited (flexible printed batteries) and Jena Batteries GmbH
  (redox flow batteries) has demonstrated encouraging potential applications, however,
  in our view, the recent outcomes demonstrated by TLG's lithium ion anode program are
  genuinely exciting.
- TLG is currently exploring the potential applications of graphene nanoplatelets (GNP) as the active material of lithium-ion battery anodes. Testing at the Warwick Manufacturing Groups Energy and Innovation Centre (University of Warwick in the UK) has been encouraging, with preliminary results (where commercially available graphite anodes are replaced by graphene) have demonstrated improved electrochemical performance, delivering up to ~27% more energy density. As a result of the increased battery energy density, benefits in an application could include increased range for an electric vehicle or additional usage time for a mobile devices. While further work needs to be completed to validate the cycle times, batch to batch consistency and endurance performance, the initial results present an exciting opportunity for TLG. Ongoing work will focus on number of opportunities within the lithium-ion battery space and include:
  - Replacement for spherical graphite in anodes
  - Conductivity enhancing additive for current anodes and cathodes
  - Testwork on next generation silicon-graphene anodes
  - Anti-corrosion and conductive coatings for cell, case and battery pack components.
- We see potential for TLG product to be economically competitive with current flake
  and synthetic graphite anode materials, noting that costly shaping and coating steps
  that are required before use in the downstream battery supply chain, can largely be
  bypassed in the case of TLG's product. Should ongoing testing prove to be economically
  viable, exposure to this growing market segment would be a key positive catalyst for TLG.

66

In our view, the construction sector is a major consumer of materials that can be improved with the addition of graphene and its derivatives.

"



### **Coatings**

- TLG has completed significant test work, including delivery of its first value added graphene product (metal pre-treatment coating), which has demonstrated that when graphene is added to coatings such as paint and metal pre-treatments, corrosion resistance is significantly improved.
- The control of steel corrosion typically requires galvanisation (zinc coating) or chromatising (hexavalent chromium). With zinc coatings requiring high weight and high loadings required for effectiveness (up to 90% loading in metal corrosion coatings) and the toxic impact of hexavalent chromium on human health (known carcinogen) and the environment resulting in restricted usage, we see good potential for graphene to replace (disrupt) the current market place.
- TLG has completed a number of trials demonstrating the superior anti-corrosive
  performance of functionalised graphene coating against zinc and hexavalent chromium
  versions under various real world scenarios. Through a Joint Development Agreement
  with Chemetall (business unit of BASF), work continues to advance, with the aim of
  delivering eco-friendly, high performance, corrosion resistant surface treatments, which
  today are used in an addressable market of ~US\$10bn.

### **Composites**


- Testwork has shown that graphene additives allow epoxy resin systems to become stronger, lighter and more functional (conductive). The key use of epoxy resin, is used to make carbon fibre composites, a lightweight material widely used in aerospace, automotive, marine and wind turbine sectors.
- While this is realistically TLG's least advanced product stream, we see good potential
  applications in the weight reduction in aeroplanes, epoxy based anti-fouling
  marine coatings and emerging markets including textiles, wearable technology and
  3-D printing.

### Development blueprint for commercialisation in place

In targeting these four industrial sectors for its product streams, TLG has executed a number of collaboration agreements with relevant industry players. Alignment with multinational companies is important in validating TLG's product, but also expedites potential development routes for many graphene products. TLG has a number of targeted products (dispersed, functionalised and/or formulated) under development already, and we expect this facet of the business to continue expanding as the team, facilities and capabilities continue to grow. Some of TLG's key development partners are shown in Figure 3.

Figure 3: TLG collaborative partners









# Collaboration underway to develop coatings products

Multinational industrial conglomerate with over 100 operating companies, operations in >100 countries and 580,000 staff worldwide

The second largest steel producer in Europe

Formal Collaboration Agreement with UK steel arm in Nov 2015

Focus to develop graphene additives for the global paint & coatings market (> 40 Mtpa)

### Focused on epoxy composites and inks

Nanomaterials company based in the United Kingdom

Owns a proprietary process to functionalise graphene at its purpose built facilities in South Wales

AIM-listed with market capitalisation A\$47m

Formal Collaboration Agreement established in July 2015

Focus to develop finished graphene composite and ink products

# Anti-corrosion product agreement with world's largest manufacturer

World leader in surface treatment manufacturing

Part of the BASF Group (US\$87BN market capitalisation)

Headquartered in Frankfurt with 21 production centres

Joint Development Agreement includes initial 2 years of product development/5 years of exclusive supply

Focus to develop metal protective treatment coatings (market size US\$10.4hn)

### Focused on flow batteries and clean grid power applications

German-based private technology company

Currently commercialising its globally patented metal-free redox flow battery

Supported by Wirthwein AG, a leading international plastic components manufacturer

Formal Collaboration Agreement established in Sept 2016

Focus to utilise Talga graphene in patented polymer flow battery for commercial and grid

Source: Company Reports



66

TLG has completed a number

performance of functionalised

graphene coating against zinc

and hexavalent chromium

world scenarios.

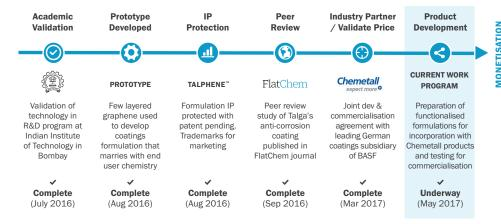
versions under various real

of trials demonstrating the superior anti-corrosive

An example of the product development roadmap is outlined in Figure 4. This demonstrates TLG's most advanced product development initiative, which is now only one step away from receiving initial revenue. While the quantum of the revenue stream will take a while to become material, this blue-print is currently being replicated for a number of potential product markets. In this case, TLG has a patented Talphene, then subsequently entered into a two year product development phase where graphene test samples and products will be sold to Chemetall. A further agreement is also in place for a five year exclusive graphene supply arrangement, where Chemetall shall purchase graphene solely and exclusively from TLG in the event that jointly developed products are commercialised.

TLG aims to use this product development model to progress product and commercialisation developments in its other three target markets (energy/batteries, construction/building materials and polymer composites). TLG has demonstrated early prototype successes and we understand there is mature dialogues and product testing collaborations with number of potential partners/customers.

Figure 4: Product development blueprint

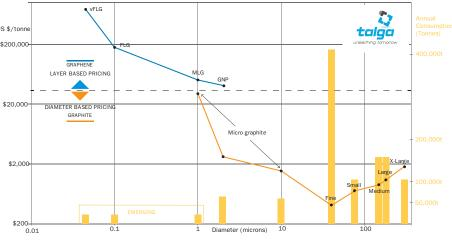


Source: Company reports

### What could TLG be worth?

In developing a valuation for TLG, we have based our pricing assumptions on much of the publically available information for graphite, micro-graphite and graphene, which TLG has well summarised in a slide presented in the FY16 annual report presentation. As outlined, the price received escalates exponentially with the move from micro-graphite to graphene, where some very few layer graphene (vFLG) product is reaching prices >US\$200,000/t (generally sold in <1kg increments). An important observation of the chart below is the current annual consumption rate for each of the graphene, micro-graphite and graphite product groups. Extreme pricing, relates to very small markets, and as a result we have taken a conservative view in the modelling of the project vs the 2014 Scoping Study. We assume a 50/50 product split of graphene and micro-graphite raw materials, with each basket receiving an assumed price of US\$15,000/t and US\$2,000/t respectively.

Figure 5: Graphene and micro-graphite pricing model



Source: Company Reports

66

model to progress product and commercialisation developments in its other three target markets (energy/ batteries, construction/ building materials and

TLG aims to use this

product development

polymer composites).

,,

While TLG has completed a Scoping Study contemplating a 250ktpa processing facility, outcomes demonstrated from the test facility over the past year have shown a marked increase in the yield of graphene materials, and in our view the quantum of the ultimate processing plant will be considerably different to what was originally contemplated (CG assume mining and processing ramping up to 50ktpa). We have utilised some of the base line cost metrics used in the Scoping Study, but essentially we have designed a

pre-emptive view of how we see the PFS looking next year. We don't attempt to capture any revenue from the test plant phases and assume first commercial production in the SepQ'20, ramping up to a 50ktpa processing rate. Our key assumptions are outlined in the table below.

Figure 6: Key assumptions underpinning the project NPV

Capex	US\$50m
First production	Mid-2020
Mining and processing rate	50ktpa
Assumed head grade	30% Cg
Assumed total recovery	70%
Graphene production (50% steady state)	5.2kt pa
Micrographite production (50% steady state)	5.2kt pa
Cash costs (steady state)	US\$795/t
AISC (steady state)	US\$1045/t
Assumed average graphene price	US\$15,000/t
Assumed average micrographite price	US\$2,000/t
Average FCF pa at steady state	A\$70m pa
Mine life	20 years
Discount rate	12%
NPV	A\$234m

Source: Canaccord Genuity estimates

Our initial NPV on the project of A\$234m equates to A\$1.15/sh (un-levered), and in our view, the assumptions behind this are conservative and achievable. Given the market is still in its infantile stages, we have taken a view, that a slower production ramp up rate than that outlines in the Scoping Study is prudent. Key justifications for our assumptions are outlined below:

- Capex US\$50m, sits higher than the US\$30m envisaged in the Scoping Study
  for a 250ktpa plant. We have increased this with a view that refined engineering
  and automation will be incorporated in the final plant design. We also expect that
  processing circuits will be modular, which could see further rapid production ramp up
  readily achievable. Our valuation is based on an unfunded basis at this stage, but we
  note that future equity may be utilised to fund development of the project.
- First production by mid-2020, allows for the PFS to be completed by mid-2018, a further six months for a DFS and then an18 month window for construction and finalisation of Swedish mining permits.
- 50ktpa mining and production rate, seems achievable while not saturating the market with product in a way that would impact pricing. We highlight that based on our assumed head grade (30% graphite) and recoveries (70%), the operation would be producing 10.4ktpa of graphene and micro-graphite.
- Mined head grade of 30% sits above the current resource grade at Nunasvaara of 25.5% graphite, but we note that TLG has a good opportunity for selectively mining the deposit (CG assume only 10% of current resource is mined LOM). We also highlight that using a higher cut-off grade (30%), domains as high as 2Mt at 32.6% graphite can be delineated. LOM we only assume 1Mt of ore is mined in order to sustain a 20 year mine life.
- Our assumed recovery of 70% (split 50/50 graphene and micro-graphite product) sits
  against TLG's current plant configuration which can yield up to 76% of the input graphitic
  carbon being converted to graphene materials (CG implied is 35%). Provided TLG's
  current graphene yields are sustainable at commercial run rate, there is good potential
  upside our assumed product split, which will have a meaningful positive impact on the
  projects NPV (70% graphene would see the NPV increase to A\$469m or A\$2.32/sh).

66

Our initial NPV on the project of A\$234m equates to A\$1.15/sh (un-levered), and in our view, the assumptions behind this are conservative and achievable.

99

- Total production of 10.4ktpa, assumes a 50/50 spilt of graphene and micro-graphite. We have utilised conservative product pricing in our view, assuming US\$15,000/t for graphene, noting that the current price range is US\$20,000-1,000,000/t depending on quality. Logically, as commercialisation occurs, prices will reduce, but in our view the assumed price used in our modelling is achievable long term, noting that TLG used a graphene price of US\$55,000/t in its Scoping Study (on lower assumed yields). Micrographite is a larger market currently, where product is readily bought and sold. Current market prices average US\$1,800-20,000/t across a broad range of uses, and we see our assumed price of US\$2,000/t as reasonable.
- While pricing seems intuitively high, it's important to remember the relative loading of graphene in most applications is comparably very low. In marine coatings for example, graphene loading might be ~5% vs zinc loading at 60-70%. Simplistically, given the requirement for ~13x more zinc to be used by weight, there is an argument that a US\$3,000/t zinc price could justify a ~US\$40,000/t graphene price. In our view, this kind of logic, gives comfort that our assumed US\$15,000/t graphene price is conservative.

Unsurprisingly, graphene pricing is the key sensitivity in our project valuation. Figure 7 demonstrates the potential impact (on a per share basis) of various graphene and micrographite price scenarios. While not on the table below, for illustrative purposes, if we ran US\$55,000/t as used in the Scoping Study by TLG, we would get a project valuation of A\$961m or A\$4.80/sh.

Figure 7: Sensitivity table to graphene and micro-graphite pricing

# Graphene price (US\$/t)

Micro-graphite price (US\$/t)

	\$5,000	\$10,000	\$15,000	\$20,000	\$25,000
\$1,000	0.15	0.61	1.05	1.50	1.95
\$2,000	0.25	0.70	1.15	1.60	2.05
\$3,000	0.34	0.79	1.24	1.69	2.15

Source: Canaccord Genuity estimates

Following a recent A\$12m placement, TLG has a cash position of ~A\$16m (30 June 2017), with the company indicating that it is funded through to the end of 2018. We also note that the company has 44.9m in-the-money options (A\$0.45/sh expiring 31 December 2018) which could see an additional A\$20m raised assuming full conversion. Provided TLG maintains its momentum, the injection of funds from the options will cornerstone the financing of the commercial scale plant. We also note that TLG owns a number of traditional graphite deposits and a cobalt project in Sweden, which are non-core in our view. The company may look at divesting these assets in the future, which could present an additional avenue of funding for the main project.

### Quick re-cap on graphene

Graphene, with its potential applications, has been a widely publicised breakthrough in nano-science technology since it was discovered in 2004 by professors at the University of Manchester through isolating one-carbon-atom-thick graphene sheets using the 'Scotch Tape' mechanical exfoliation method. Since this time, key attributes such as unsurpassed strength, optical, permeability and electronic conductivity properties have been identified. Literature suggests that <20t of graphene was produced in 2014.

While the graphene industry is nascent with few applications at commercial scale, the addressable market is enormous. Applications besides battery anode materials include paints, coatings, galvanics, polymers and building materials, a sector collectively worth over US\$620 billion annually.

Graphene is highly abundant but economic production is the key challenge when assessing the suitability of a graphitic ore body to commercial graphene potential, a number of inherent geo-metallurgical factors are important which include: high insitu grade (TGC%), a highly crystalline structure with consistent homogeneity and the nature and ratios of the non-graphite minerals dispersed through the ore (gangue).

Graphene, with its potential applications, has been a widely publicised breakthrough in nanoscience technology since it was discovered in 2004 by professors at the University of Manchester...

99

It is also important to understand the size of the material. About 3 million layers of graphene sheets exist in 1mm of graphite, hence developing economic separation methods is the current challenge, as is successfully keeping atomic size particles separated post exfoliation.

Graphene exists in many forms, generally determined by the method of production, source of precursor and the method used to stabilize the product.

- Single layer graphene: This is the purest and typically the most expensive form.
   Desirable to high-tech end-users and product markets, the graphene exists in a single-atom-thick sheet, with bonded carbon atoms adhered to a substrate or freely suspended.
- Few-layer graphene (FLG) and multi-layer graphene (MLG). This typically ranges from two to ten layers thick, either free standing or substrate bound. It is typically used in composite materials and reinforcements.
- Graphene oxide. This chemically modified graphene prepared by oxidation and exfoliation. Graphene oxide is a monolayer material with a high oxygen content. Major uses are for thin membranes that allow water to pass through but block off harmful gases.
- Graphite nanoplatelets, graphite nano-sheets, graphite nano-flakes, and 2D graphite
  materials with a thickness and/or lateral dimension of less than 100 nano metres.
  The use of nanoscale terminology here can be used to help distinguish these new
  ultrathin forms from conventional finely milled graphite powders, which typically have a
  thickness >100 nano metres. These materials are excellent for electrically conductive
  composites.

### **Methods of production**

- Bottom-up approaches involve organic synthesis of carbon from small molecules via
  their deposition on a substrate through a reduction process. Substrate-based growth
  of single layer graphene can be achieved through chemical vapour deposition (CVD)
  or via the reduction of silicon carbide. Both of these processes are limited however by
  the heating requirements (+1000°C) and the high substrate cost due to removing the
  underlying metal layer. This impacts the ability to scale up these processes to produce
  commercial levels of graphene.
- Top-down approaches isolate graphene layers from the parent graphite ore under various physio-chemical conditions. Alongside mechanical exfoliation (the "Scotch Tape" approach), liquid phase exfoliation offers the most likely path to produce few layer graphene (FLG) within a one-step process.
- Liquid phase exfoliation (LPE) has been used in the production of carbon materials
  upon the reduction of graphene oxide since the 1950s. This shear-based method is
  known as the "Hummers" method and, due to the structural defects introduced by the
  oxidation process, results in structural defects within the graphene that degrade the
  conductive and morphology (dimensional) properties.

Much of the hype around graphene has been in its use in hi-tech applications, however the most likely near term market for significant commercialisation is in its use as an additive. Graphene can be added to common bulk materials (0.05-2% volume) to exponentially increase the strength. As TLG has demonstrated, additions to paint and steel coating can also impart anti-corrosive properties or conductive properties. There is also a considerable market emerging in conductive 3-D printing inks. It's this additive market which TLG will be targeting due to the near term commercial potential and higher quantity requirements.

Given the early stage of the market, the ultimate pricing dynamics for graphene are difficult to quantify. Its scarce quantities and strong appetite over recent years has seen graphene prices trade at extraordinarily high levels and typically only transact in gram and kilogram quantities. In our view, the extent to which TLG's production of graphene will impact the price will be governed by how dynamically end users move to utilise additional supply.

66

Much of the hype around graphene has been in its use in hi-tech applications, however the most likely near term market for significant commercialisation is in its use as an additive.

99



### **Appendix: Important Disclosures**

### **Analyst Certification**

Each authoring analyst of Canaccord Genuity (Australia) Limited whose name appears on the front page of this research hereby certifies that (i) the recommendations and opinions expressed in this research accurately reflect the authoring analyst's personal, independent and objective views about any and all of the designated investments or relevant issuers discussed herein that are within such authoring analyst's coverage universe and (ii) no part of the authoring analyst's compensation was, is, or will be, directly or indirectly, related to the specific recommendations or views expressed by the authoring analyst in the research. Analysts employed outside the US are not registered as research analysts with FINRA. These analysts may not be associated persons of Canaccord Genuity Inc. and therefore may not be subject to the NASD Rule 2711 and NYSE Rule 472 restrictions on communications with a subject company, public appearances and trading securities held by a research analyst account.

### Deal Disclaimer\*\*

Canaccord Genuity (Australia) Limited has received a fee as the Lead Manager and Bookrunner to the Talga Resources Limited capital raising announced on 5 June 2017.

### Site Visit Disclaimer\*\*

A site visit has not been conducted.

### Analyst (Nil Position) Disclaimer\*\*

Neither the primary analyst, associate analyst, nor any members of the analysts' households, or any individual directly involved in the preparation of this research, has a long position in the shares or derivatives, or has any other financial interest in Talga Resources.

### **General Disclosures**

'Canaccord Genuity" is the business name used by certain wholly owned subsidiaries of Canaccord Genuity Group Inc., including Canaccord Genuity Inc., Canaccord Genuity Limited, Canaccord Genuity Corp., and Canaccord Genuity (Australia) Limited, an affiliated company that is 50%-owned by Canaccord Genuity Group Inc.

The authoring analysts who are responsible for the preparation of this research are employed by Canaccord Genuity (Australia) Limited ABN 19 075 071 466 holder of AFS Licence No 234666 which is regulated by the Australian Securities and Investment Commission (ASIC). Canaccord Genuity (Australia) Limit The authoring analysts who are responsible for the preparation of this research have received (or will receive) compensation based upon (among other factors) the Corporate Finance/Investment Banking revenues and general profits of Canaccord Genuity. However, such authoring analysts have not received, and will not receive, compensation that is directly based upon or linked to one or more specific Corporate Finance/Investment Banking activities, or to recommendations contained in the research.

Canaccord Genuity (Australia) Limited and its affiliated companies may have a Corporate Finance/Investment Banking or other relationship with the issuer that is the subject of this research and may trade in any of the designated investments mentioned herein either for their own account or the accounts of their customers, in good faith or in the normal course of market making. Accordingly, Canaccord Genuity (Australia) Limited or their affiliated companies, principals or employees (other than the authoring analyst(s) who prepared this research) may at any time have a long or short position in any such designated investments, related designated investments or in options, futures or other derivative instruments based thereon.

Some regulators require that a firm must establish, implement and make available a policy for managing conflicts of interest arising as a result of publication or distribution of research

This research has been prepared in accordance with Canaccord Genuity (Australia) Limited's policy on managing conflicts of interest, and information barriers or firewalls have been used where appropriate. Canaccord Genuity (Australia) Limited's policy is available upon request.

The information contained in this research has been compiled by Canaccord Genuity (Australia) Limited from sources believed to be reliable, but (with the exception of the information about Canaccord Genuity) no representation or warranty, express or implied, is made by Canaccord Genuity (Australia) Limited, its affiliated companies or any other person as to its fairness, accuracy, completeness or correctness. Canaccord Genuity has not independently verified the facts, assumptions, and estimates contained herein. All estimates, opinions and other information contained in this research constitute Canaccord Genuity (Australia) Limited's judgement as of the date of this research, are subject to change without notice and are provided in good faith but without legal responsibility or liability.

Canaccord Genuity's salespeople, traders, and other professionals may provide oral or written market commentary or trading strategies to our clients and our proprietary trading desk that reflect opinions that are contrary to the opinions expressed in this research. Canaccord Genuity's affiliates, principal trading desk, and investing businesses may make investment decisions that are inconsistent with the recommendations or views expressed in this research.

This research is provided for information purposes only and does not constitute an offer or solicitation to buy or sell any designated investments discussed herein in any jurisdiction where such offer or solicitation would be prohibited. As a result, the designated investments discussed in this research may not be eligible for sale in some jurisdictions. This research is not, and under no circumstances should be construed as, a solicitation to act as a securities broker or dealer in any jurisdiction by any person or company that is not legally permitted to carry on the business of a securities broker or dealer in that jurisdiction. This material is prepared for general circulation to clients and does not have regard to the investment objectives, financial situation or particular needs of any particular person. Investors should obtain advice based on their own individual circumstances before making an investment decision. To the fullest extent permitted by law, none of Canaccord Genuity (Australia) Limited, its affiliated companies or any other person accepts any liability whatsoever for any direct or consequential loss arising from or relating to any use of the information contained in this research.

### For Australian Residents

This research is distributed in Australia by Canaccord Genuity (Australia) Limited ABN 19 075 071 466 holder of AFS Licence No 234666. To the extent that this research contains any advice, this is limited to general advice only. Recipients should take into account their own personal circumstances before making an investment decision. Clients wishing to effect any transactions in any financial products discussed in the research should do so through a qualified representative of Canaccord Genuity (Australia) Limited. Canaccord Genuity Wealth Management is a division of Canaccord Genuity (Australia) Limited.

### For Canadian Residents

This research has been approved by Canaccord Genuity Corp., which accepts sole responsibility for this research and its dissemination in Canada. Canaccord Genuity Corp. is registered and regulated by the Investment Industry Regulatory Organization of Canada (IIROC) and is a Member of the Canadian Investor Protection Fund. Canadian clients wishing to effect transactions in any designated investment discussed should do so through a qualified salesperson of Canaccord Genuity Corp. in their particular province or territory.

### For United Kingdom and European Residents

This research is distributed in the United Kingdom and elsewhere Europe, as third party research by Canaccord Genuity Limited, which is authorized and regulated by the Financial Conduct Authority. This research is for distribution only to persons who are Eligible Counterparties or Professional Clients only and is exempt from the general restrictions in section 21 of the Financial Services and Markets Act 2000 on the communication of invitations or inducements to engage in investment activity on the grounds that it is being distributed in the United Kingdom only to persons of a kind described in Article 19(5) (Investment Professionals) and 49(2) (High Net Worth companies, unincorporated associations etc) of the Financial Services and Markets Act 2000 (Financial Promotion) Order 2005 (as amended). It is not intended to be distributed or passed on, directly or indirectly, to any other class of persons. This material is not for distribution in the United Kingdom or elsewhere in Europe to retail clients, as defined under the rules of the Financial Conduct Authority.

### For United States Residents

These materials are not for distribution in the United States or to US Persons," as defined under Rule 902 promulgated under the United States Securities Act of 1933, as amended. Nothwithstanding the foregoing, these materials may be distributed by Canaccord Genuity (Australia) Limited in the United States to "major US institutional investors," as defined under Rule 15a-6 promulgated under the US Securities Exchange Act of 1934, as amended, and as interpreted by the staff of the US Securities and Exchange Commission ("SEC").

### For Hong Kong Residents

This research is distributed in Hong Kong by Canaccord Genuity (Hong Kong) Limited which is licensed by the Securities and Futures Commission. This research is only intended for persons who fall within the definition of professional investor as defined in the Securities and Futures Ordinance. It is not intended to be distributed or passed on, directly or indirectly, to any other class of persons. Recipients of this report can contact Canaccord Genuity (Hong Kong) Limited. (Contact Tel: +852 3919 2561) in respect of any matters arising from, or in connection with, this research.

### Additional information is available on request.

Copyright © Canaccord Genuity Corp. 2017. Member IIROC/Canadian Investor Protection Fund

Copyright © Canaccord Genuity Limited 2017. -Member LSE, authorized and regulated by the Financial Conduct Authority.

Copyright © Canaccord Genuity (Australia) Limited 2017. - Participant of ASX Group and Chi-x Australia. Authorized and regulated by ASIC

All rights reserved. All material presented in this document, unless specifically indicated otherwise, is under copyright to Canaccord Genuity Corp., Canaccord Genuity Limited or Canaccord Genuity Inc. None of the material, nor its content, nor any copy of it, may be altered in any way, or transmitted to or distributed to any other party, without the prior express written permission of the entities listed above.

**Sydney** Level 26, 9 Castlereagh Street, Sydney, 2000 Ph: +61 2 9263 2700

### Melbourne

Level 4, 60 Collins Street, Melbourne, 3000 Ph: +61 3 8688 9100

